# A HYBRID APPROACH FOR SCHEDULING TRANSPORTATION NETWORKS

MAHJOUB DRIDI\*, IMED KACEM\*\*

 \* LAGIS, Ecole Centrale de Lille, France e-mail: mahjoub.dridi@ec-lille.fr
 \*\* ISTIT, Université de Technologie de Troyes, France e-mail: kacem@utt.fr

In this paper, we consider a regulation problem of an urban transportation network. From a given timetable, we aim to find a new schedule of multiple vehicles after the detection of a disturbance at a given time. The main objective is to find a solution maximizing the level of service for all passengers. This problem was intensively studied with evolutionary approaches and multi-agent techniques, but without identifying its type before. In this paper, we formulate the problem as a classical one in the case of an unlimited vehicle capacity. In the case of a limited capacity and an integrity constraint, the problem becomes difficult to solve. Then, a new coding and well-adapted operators are proposed for such a problem and integrated in a new evolutionary approach.

Keywords: transportation systems, traffic regulation, genetic algorithms, multi-criteria optimization

# 1. Problem Formulation

#### 1.1. Description

Let us consider an urban transportation network which consists of several lines. Each line is represented by a set of successive stations. On each line, a set of vehicles pass by stations according to schedules fixed in the timetable. At every time, passengers arrive at the different stations to board these vehicles. The arrival statistical distributions of passengers at a given station are known.

### 1.2. Problem

At a given moment, a disturbance occurs in the network and affects a vehicle at its arrival at a station of a certain line. The problem is to correct the timetable (the schedule of the vehicles) so that the quality of service for passengers boarding vehicles is maximized. The service quality can in this case be reduced to the aggregation of several criteria, e.g., the minimization of the waiting time of the passengers caused by the delays, the minimization of the increase in the total travel time and the minimization of the total transit time spent in the connecting nodes (Aloulou, 1999; Fayech, 2000; Fayech *et al.*, 2001).

# 2. Mathematical Formulation

In this section, we consider the regulation problem as it was treated in (Aloulou, 1999; Fayech, 2000; Fayech *et* 

*al.*, 2001). We present the different characteristics of such a problem, its constraints as well as the different criteria.

#### 2.1. Initial Data

- The transportation network consists of N lines. Each line l  $(1 \le l \le N)$  contains  $n_l$  stations  $S_k^l$  $(1 \le k \le n_l)$ .
- For each line l  $(1 \le l \le N)$ , there are  $m_l$  vehicles  $V_i^l$   $(1 \le i \le m_l)$ . Each vehicle can simply represent a journey ( $V_i^l = 1$  journey from  $S_1^l$  to  $S_{n_l}^l$ ).
- $\circ \ \forall 1 \leq l \leq N, \ \forall 1 \leq i \leq m_l, \forall 1 \leq k \leq n_l, \text{the departure time of } V_i^l \text{ on } S_k^l \text{ is } d(V_i^l, S_k^l) = d_{i,k}^l.$
- $\circ \ \forall 1 \leq l \leq N, \ \forall 1 \leq i \leq m_l, \forall 1 \leq k \leq n_l, \text{the charge of a vehicle at a station is } C(V_i^l, S_k^l) = C_{i,k}^l.$
- Such departure times were previously calculated by taking account of several factors like the passenger's arrival statistical distributions in order to maximize the service quality. These distributions are supposed to be known and precisely evaluated. Thus, we denote by  $\mu_k^l(t)$  the number of passengers per unit of time which arrive at the station  $S_k^l$  at the time t. Departure times must satisfy two constraints: the minimal duration constraint and the transit duration constraint.
- The minimal duration is the duration that a vehicle puts to reach  $S_{k+1}^l$  from  $S_k^l$ :  $\forall 1 \le l \le N, \forall 1 \le l \le m_l, \forall 1 \le k \le n_l - 1, d_{i,k+1}^l - d_{i,k}^l \ge dm_{i,k}^l$ .

398

The data  $dm_{i,k}^l$  are calculated according to the distance between  $S_k^l$  and  $S_{k+1}^l$  and to the traffic state in the periods corresponding to the departure of the *i*-th vehicle.

• As for the transit duration, we suppose that the lines  $l_1$  and  $l_2$  are crossed in a node which corresponds to the station  $S_{k_1}^{l_1} = S_{k_2}^{l_2}$ . For each vehicle  $V_i^{l_1}$  of the line  $l_1$ , there is a vehicle  $V_{\sigma(i)}^{l_2}$  which arrives after  $V_i^{l_1}$  and takes a proportion of passengers equal to  $\tau_{i,\sigma(i)}^{l_1,l_2}$ , who change from  $V_i^{l_1}$  to  $V_{\sigma(i)}^{l_2}$  with  $\sigma(i) \in \{1, \ldots, m_{l_2}\}$ . In fact,  $\sigma$  is a mapping depending on the node  $(l_1, l_2, k_1, k_2)$ . The different nodes are represented in a list  $\Im$  and each node is represented by the quadruple  $(l_1, l_2, k_1, k_2)$ .<sup>1</sup>

#### 2.2. Perturbation Information

- At a given time  $d_0$ , a disturbance occurs in the network and affects the vehicle  $V_{i_0}^{l_0}$  which will arrive at the station  $S_{k_0}^{l_0}$  with a delay of a duration  $\delta$ . Thus, we can write  $d_{i_0,k_0}^{\prime l_0} = d_{i_0,k_0}^{l_0} + \delta$ .
- The problem is to find new departure times  $d_{i,k}^{\prime l}$  of the vehicles at the different stations such that  $d_{i,k}^{\prime l} > d_0$ .
- Two possibilities can be considered. In the first one, we do nothing. In this case, the delay of the disturbed vehicle will be propagated through the stations according to the equation  $d_{i_0,k}^{\prime l_0} = d_{i_0,k}^{l_0} + \delta$ ,  $\forall k \ge k_0$ . Clearly, this solution is naive because it does not guarantee the performance. The second solution consists in updating all departure times of the vehicles by following a regulation strategy.

#### 2.3. Constraints

- The constraints of the minimum duration necessary to go from a station to the next one must be obeyed, i.e.,  $\forall 1 \leq l \leq N, \forall 1 \leq i \leq m_l, \forall 1 \leq k \leq n_l - 1$ , we have  $d_{i,k+1}^{\prime l} - d_{i,k}^{\prime l} \geq dm_{i,k}^{l}$ .
- The constraint of the transit duration is given as  $\forall (l_1, l_2, k_1, k_2) \in \Im, d_{\sigma(i), k_2}^{\prime l_2} d_{i, k_1}^{\prime l_1} \ge tr_{k_1, k_2}^{l_1, l_2}$ . This constraint is taken into account in order to ensure a maximum number of transits realized.
- According to the adopted strategy, delaying or advancing the vehicles, we can have constraints like  $d_{i,k}^{\prime l} d_{i,k}^{l} \leq \pi_{i,k}^{l}$  (the maximum delay constraint) and  $d_{i,k}^{\prime l} \geq \nu_{i,k}^{l}$  (in the case of regulation only by delay, we have  $d_{i,k}^{l} = \nu_{i,k}^{l}$ ).

• As for other constraints, it is obvious that  $d_{i,k}^{\prime l} = d_{i,k}^{l}$  for all  $d_{i,k}^{l} \leq d_{0}$ .

#### 2.4. Criteria

In this section, we also consider the same criteria as those considered in (Aloulou, 1999; Fayech, 2000; Fayech *et al.*, 2001). The service quality can be reduced to an aggregation of the following criteria:

The minimization of the sum of waiting times of the passengers caused by the vehicles' delays. Figure 1 describes an example of arrival distribution  $\mu_k^l(t)$  at a station  $S_k^l$  between two successive departure moments  $d_{i,k}^l$  and  $d_{i+1,k}^l$  of two vehicles from the same line. The waiting time A of passengers for the different stations and for all vehicles can be described by

$$A = \sum_{l=1}^{l=N} \sum_{k=1}^{k=n_l} \sum_{i=1}^{i=m_l-1} \int_{0}^{d_{i+1,k}^{l}-d_{i,k}^{l}} \mu_k^l(t) (d_{i+1,k}^l - d_{i,k}^l - t) \, \mathrm{d}t.$$
(1)

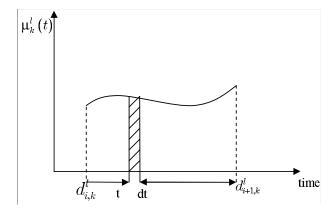


Fig. 1. Arrival distribution between two successive departures.

We suppose that the arrival rate of passengers at a stop is constant and equal to  $\mu_k^l$ . Hence we obtain

$$A = \sum_{l=1}^{l=N} \sum_{k=1}^{k=n_l} \sum_{i=1}^{i=m_l-1} \frac{\mu_k^l}{2} (d_{i+1,k}^l - d_{i,k}^l)^2$$
$$= \sum_{l=1}^{l=N} \sum_{k=1}^{k=n_l} \sum_{i=1}^{i=m_l-1} \frac{\mu_k^l}{2} I_{i,k,l}^2.$$
(2)

In (Aloulou, 1999; Fayech, 2000; Fayech *et al.*, 2001), the authors defined the gain in the total waiting time of passengers at stations, denoted by  $E(\Delta A)$ . If the arrival rate of passengers at stops is constant, we have

$$E(\Delta A) = \sum_{l=1}^{l=N} \sum_{k=1}^{k=n_l} \sum_{i=1}^{i=m_l-1} \frac{\mu_k^l}{2} (I_{i,k,l}^2 - I_{i,k,l}'^2), \quad (3)$$

<sup>&</sup>lt;sup>1</sup> Note that  $(l_1, l_2, k_1, k_2) \neq (l_2, l_1, k_2, k_1)$ .

where  $I_{i,k,l}$  and  $I'_{i,k,l}$  are respectively the intervals without and with regulation  $(I_{i,k,l} = d^l_{i+1,k} - d^l_{i,k})$ .

The minimization of the increase in the expected total travel time. For the passengers aboard the vehicles, the increase in the expected total travel time induced by the regulation is calculated according to the charges of the vehicles at the different stations:

$$E(\Delta T) = \sum_{l=1}^{l=N} \sum_{k=2}^{k=n_l} \sum_{k=1}^{i=m_l} r_{i,k}^l C_{i,k-1}^{\prime l}, \qquad (4)$$

where  $r_{i,k}^l$  is the delay imposed by the regulation of the vehicle  $V_i^l$  at the station  $S_k^l$  (in fact,  $r_{i,k}^l = d_{i,k}'^l - d_{i,k}^l$  and  $C_{i,k}'^l = C_{i,k}^l + \mu_k^l (d_{i,k}'^l - d_{i,k}^l) - \mu_k^l (d_{i-1,k}'^l - d_{i-1,k}^l)$ ).

The minimization of the transit time. To minimize the transit duration of passengers in a node from the line  $l_1$  to the line  $l_2$  or the opposite, a quality indicator which measures the gain induced by the regulation on the total duration of the transit was proposed in (Aloulou, 1999; Fayech, 2000; Fayech *et al.*, 2002a). It is supposed that the number of passengers carrying out the correspondence from  $V_i^{l_1}$  to  $V_{\sigma(i)}^{l_2}$  is proportional to the charge of  $V_i^{l_1}$  at its arrival at the node  $(l_1, l_2, k_1, k_2)$ with a rate equal to  $\tau_{i,\sigma(i)}^{l_1 l_2}$ . We calculate the number of passengers in transit in each node in the following way:  $np(V_i^{l_1} \rightarrow V_{\sigma(i)}^{l_2}) = \tau_{i,\sigma(i)}^{l_1 l_2} C_{i,k_{1-1}}^{\prime l_{1-1}}$  with  $C_{i,k_{1-1}}^{\prime l_1}$ , the charge of  $V_i^{l_1}$  on its arrival at the node, i.e., at its departure from the station  $S_{k_1-1}^{l_1}$ . We assume that the rates  $\tau_{i,\sigma(i)}^{l_1 l_2}$  can be considered constant for all vehicles (Fayech *et al.*, 2002b). The total waiting time of passengers in transit can be given by

$$A_{\text{transit}} = \sum_{(l_1, l_2, k_1, k_2) \in \Im} \sum_{i} \tau_{k_1, k_2}^{l_1 l_2} C'(V_i^{l_1}, S_{k_1 - 1}^{l_1}) \times (d_{\sigma(i), k_2}^{\prime l_2} - d_{i, k_1}^{\prime l_1}).$$
(5)

Thus, the quality indicator can be deduced by comparing the values of the transit durations without and with regulation. The gain in the total transfer time is then equal to  $E(\Delta A_{\text{transit}}) = A_{\text{transit}}$  (without regulation)  $-A_{\text{transit}}$  (with regulation). We aim, therefore, to maximize this gain to reduce the durations of transit at the nodes.

#### 2.5. Global Evaluation Function

In order to aggregate the three quality indicators previously presented,  $E(\Delta A)$ ,  $E(\Delta A_{\text{transit}})$  and  $E(\Delta T)$ , in a one global function, the authors of (Fayech, 2000; Fayech *et al.*, 2001; 2002a) defined weights for the different criteria. In fact, an importance degree could be fixed to each criterion, according to the different constraints which are present. The cost function to be maximized can be reduced to the following one:

$$f = \alpha E(\Delta A) + \beta E(\Delta A_{\text{transit}}) - \gamma E(\Delta T),$$

where  $\alpha$ ,  $\beta$  and  $\gamma$  are positive parameters fixed by the regulator. Such parameters assign a weight to each criterion.

# 3. Transportation Systems with Unlimited Capacity

As we can notice, the problem can be reduced to an optimization problem with several variables. If we assimilate the set of  $d_{i,k}^{\prime l}$  to a vector  $z = (z_1, z_2, \ldots, z_q, \ldots, z_r)$  from  $(\mathbb{R}_+)^r$  with  $r = \sum_{l=1}^{l=N} n_l m_l$ , the regulation problem is reduced to the following problem:

$$(II): \left\{ \begin{array}{l} \text{Maximize } f(z) \\ \text{such that } g_h(z) \leq 0 \\ \text{with } h \in \{1, 2, \dots, p\}, \end{array} \right.$$

where  $f(\cdot)$  is a second-degree polynomial function in z, p is the total number of constraints on  $d_{i,k}^{\prime l}$  and  $g_h(\cdot)$  are linear forms in z. The problem (II) is then a classical optimization problem. Note that the problem **is not combinatorial** as was proposed by Fayech (2000). In the literature, we can find many solvers able to solve efficiently such a problem. As an example, we can cite the Lancelot<sup>©</sup> software based on analytical approaches like the Karush-Kuhn-Tucker method.

#### **3.1. Illustrative Example**

Consider a vehicle network composed of N = 3 lines (Fig. 2). These three lines are crossed in a node. Each line l contains  $n_l = 5$  stops and  $m_l = 3$  vehicles. Let us study a disturbance that affects the second vehicle  $V_2^1$  of the first line. This disturbance is detected at 10h:23 and it



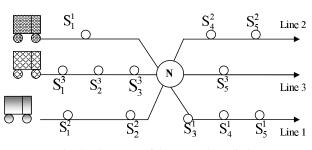


Fig. 2. Structure of the network studied.

is caused by a technical problem which obliges the vehicle  $V_2^1$  to have a standstill of 3 minutes at the stop  $S_2^1$ . All lines have a passage frequency of 20 minutes. The maximal delay is  $\pi_{i,k}^l = 5$  minutes, the minimal duration between two stops is  $dm_{i,k}^l = 3$  minutes and the transit minimal duration is  $tr_{k_1,k_2}^{l_1,l_2} = 1$  minute. Theoretical time-tables of three lines are given in Table 1.

Table 1. Timetables of the three lines.

	$V_1^1$	$V_2^1$	$V_3^1$	
$S_1^1$	10h:00	10h:20	10h:40	
$N = S_2^1$	10h:05	10h:25	10h:45	
$S_3^1$	10h:10	10h:30	10h:50	
$S_4^1$	10h:05	10h:35	10h:55	
$S_{5}^{1}$	10h:20	10h:40	11h:00	

	$V_{1}^{2}$	$V_2^2$	$V_3^2$	
$S_1^2$	09h:56	10h:16	10h:36	
$S_2^2$	10h:01	10h:21	10h:41	
$N=S_3^2$	10h:06	10h:26	10h:46	
$S_4^2$	10h:11	10h:31	10h:51	
$S_{5}^{2}$	10h:16	10h:36	10h:56	

	1		
	$V_1^3$	$V_{2}^{3}$	$V_{3}^{3}$
$S_{1}^{3}$	09h:52	10h:12	10h:32
$S_{2}^{3}$	09h:57	10h:17	10h:37
$S_3^3$	10h:02	10h:22	10h:42
$N = S_4^3$	10h:07	10h:27	10h:47
$S_5^3$	10h:12	10h:32	10h:52

We assume that the investigated horizon is included in a homogenous period of the day. Then the arrival distributions of passengers at stops are constant and equal to  $\mu_k^l = 1$  passenger per minute. We also suppose that the number of passengers in a vehicle from a line arriving at a node and willing to take a vehicle of another line is proportional to the charge of the vehicle with a rate of 10%. These rates between the concerned three lines are supposed to be constant. Hence the nonlinear optimization problem is as follows: Minimize

$$f(z)\!=\!\alpha E(\Delta A)(z)\!+\!\beta E(\Delta A_{\rm transit})(z)\!-\!\gamma E(\Delta T)(z),$$
 where

$$z = (d'_{1,1}, d'_{2,1}, \dots, d'^{N}_{m_N-1,n_N}, d'^{N}_{m_N,n_N})^T,$$

$$\begin{split} E(\Delta A)(z) &= \sum_{l=1}^{l=N} \sum_{k=1}^{k=n_l} \sum_{i=1}^{i=m_l-1} \frac{\mu_k^l}{2} \Big[ (d_{i+1,k}^l - d_{i,k}^l)^2 \\ &- (d_{i+1,k}^{\prime l} - d_{i,k}^{\prime l})^2 \Big], \\ E(\Delta T)(z) &= \sum_{l=1}^{l=N} \sum_{k=2}^{k=n_l} \sum_{i=1}^{i=m_l} (d_{i,k}^{\prime l} - d_{i,k}^l) \Big[ C_{i,k-1}^l \\ &+ \mu_{k-1}^l (d_{i,k-1}^{\prime l} - d_{i,k-1}^l) \\ &- \mu_{k-1}^l (d_{i-1,k-1}^{\prime l} - d_{i-1,k-1}^l) \Big], \end{split}$$
$$\begin{split} E(\Delta A_{\text{transit}})(z) &= \sum_{(l_1,l_2,k_1,k_2)\in\mathfrak{S}} \sum_{i} \tau_{k_1,k_2}^{l_1,l_2} \Big[ C_{i,k_1-1}^{l_1} \\ &+ \mu_{k_1-1}^{l_1} (d_{i,k_1-1}^{\prime l_1} - d_{i,k_1-1}^{l_1}) \\ &- \mu_{k_1-1}^{l_1} (d_{i-1,k_1-1}^{\prime l_1} - d_{i,k_1-1}^{l_1}) \\ &- \mu_{k_1-1}^{l_1} (d_{i-1,k_1-1}^{\prime l_1} - d_{i-1,k_1-1}^{l_1}) \end{split}$$

subject to

$$\begin{split} \forall 1 \leq l \leq N, & \forall 1 \leq i \leq m_l, \quad \forall 1 \leq k \leq n_l - 1, \\ d_{i,k+1}^{'l} - d_{i,k}^{'l} \geq dm_{i,k}^{l}, \\ \forall (l_1, l_2, k_1, k_2) \in \Im, \quad d_{\sigma(i),k_2}^{'l_2} - d_{i,k_1}^{'l_1} \geq tr_{k_1,k_2}^{l_1,l_2}, \\ \forall 1 \leq l \leq N, \quad \forall 1 \leq i \leq m_l, \quad \forall 1 \leq k \leq n_l - 1, \\ d_{i,k}^{'l} - d_{i,k}^{l} \leq \pi_{i,k}^{l}, \\ \forall d_{i,k}^{l} \leq d_0, \quad d_{i,k}^{'l} = d_{i,k}^{l}. \end{split}$$

 $\times (d_{\sigma(i),k_2}^{\prime l_2} - d_{i,k_1}^{\prime l_1}),$ 

A comparison between the solution which uses a genetic algorithm (as was studied in (Fayech *et al.*, 2001)) and analytical methods (AM) is given in Table 2.

Table 2. Comparison between the AM and the GA.

	1	AM	Genetic algorithms		
	f	$\operatorname{Time}(s)$	f	Time(s)	
Ins1	327.9	0	260.6	10	
Ins2	167.2	0	120.3	11	
Ins3	247.5	0	190.2	9	
Ins4	407.0	0	330.1	10	
Ins5	487.9	0	400.98	9	

We notice that solving the problem with genetic algorithms is not suitable since they require a lot of time to obtain an approximate solution as shown in Table 2 and the value of the objective function is always smaller than the value given by the analytic method. In the next section, we consider other constraints in order to integrate some real practical conditions. The problem becomes difficult to solve and heuristic methods will be studied to solve it.

# 4. Introducing Practical Constraints

In this section, we deal with practical constraints which should be taken into account to obtain feasible schedules. Such constraints concern the capacities of the vehicles which are limited (which corresponds to reality) and the integrity of the numbers of passengers. In fact, when disturbances occur, the number of passengers who wait at a station can exceed the vehicle capacity ( $C_{\max}$ ). We write  $na_{i,k}^{l}$  and  $na_{i,k}^{\prime l}$  for the numbers of passengers who cannot board the vehicle  $V_{i}^{l}$  at the station  $S_{k}^{l}$  (before and after regulation, respectively) because of the capacity constraint. We denote by  $nd_{i,k}^{l}$  the number of passengers who get off the vehicle  $V_{i}^{l}$  at the station  $S_{k}^{l}$  before regulation, and  $nd_{i,k}^{\prime l}$  is the number of passengers after regulation. For the calculation of the charge, there are two cases:

- The vehicle  $V_i^l$  cannot take all passengers who wait at the station  $S_k^l$  and then its charge on its departure from  $S_k^l$  is  $C_{i,k}'^l = C_{\max}$ .
- The vehicle can take all passengers who wait at the station  $S_k^l$ , and their number is  $\mu_k^l(d'_{i,k}^l d'_{i-1,k}^l) + na'_{i-1,k}^{l}$ . We deduce that the charge of the vehicle  $V_i^l$  on its departure from the station  $S_k^l$  is given by

$$C_{i,k}^{\prime l} = \min \left\{ C_{i,k-1}^{\prime l} + \mu_k^l (d_{i,k}^{\prime l} - d_{i-1,k}^{\prime l}) - n d_{i,k}^{\prime l} + n a_{i-1,k}^{\prime l}, C_{\max} \right\}.$$

As the capacity of vehicles is an integer, the quantity  $\mu_k^l(d_{i,k}^{\prime l} - d_{i-1,k}^{\prime l})$  must be approximated by an integer  $zd_{i,k}^{\prime l}$  such that  $\mu_k^l(d_{i,k}^{\prime l} - d_{i-1,k}^{\prime l}) \leq zd_{i,k}^{\prime l} \leq \mu_k^l(d_{i,k}^{\prime l} - d_{i-1,k}^{\prime l}) + 1$ . Hence the charge of the vehicle  $V_i^l$  on its departure from the station  $S_k^l$  is given by

$$C_{i,k}^{\prime l} = \min \left\{ C_{i,k-1}^{\prime l} + z d_{i,k}^{\prime l} - n d_{i,k}^{\prime l} + n a_{i-1,k}^{\prime l}, C_{\max} \right\}.$$

For the calculation of  $na_{i,k}^{\prime l}$ , there are also two cases:

- All passengers who wait for the vehicle  $V_i^l$  at the station  $S_k^l$  can board the vehicle  $V_i^l$ ,  $na_{i,k}'^l = 0$  (no one is waiting for  $V_{i+1}^l$ ).
- Only a part of the passengers who wait for the vehicle  $V_i^l$  at the station  $S_k^l$  can board the vehicle  $V_i^l$ , the number of passengers who cannot board  $V_i^l$  and

wait for  $V_{i+1}^l$  being  $na_{i,k}^{\prime l} = C_{i,k-1}^{\prime l} + zd_{i,k}^{\prime l} - nd_{i,k}^{\prime l} + na_{i-1,k}^{\prime l} - C_{\max}$ . Consequently, the number of passengers who cannot board the vehicle  $V_i^l$  at the station  $S_k^l$  is then given by

 $na_{i,k}^{\prime l}$ 

 $= \max \big\{ 0, C_{i,k-1}'^l + z d_{i,k}^{'l} - n d_{i,k}'^l + n a_{i-1,k}'^l - C_{\max} \big\}.$ 

In order to simplify the problem, we can suppose that the number of passengers  $nd_{i,k}^l$  who get off the vehicle  $V_i^l$  at the station  $S_k^l$  is proportional to the charge  $C_{i,k-1}^{\prime l}$  of the vehicle  $V_i^l$  at the station  $S_{k-1}^l$  with  $nd_{i,k}^{\prime l} = \alpha_{i,k-1}^l C_{i,k-1}^{\prime l}$ . Also, here the quantity  $nd_{i,k}^{\prime l}$  must be an integer, and so we take  $nd_{i,k}^{\prime l}$  such that  $\alpha_{i,k-1}^l C_{i,k-1}^{\prime l} \leq nd_{i,k}^{\prime l} \leq \alpha_{i,k-1}^{\prime l} C_{i,k-1}^{\prime l} + 1$ . In this case, we obtain

$$C_{i,k}^{\prime l} = \min \left\{ (1 - \alpha_{i,k-1}^{l}) C_{i,k-1}^{\prime l} + z d_{i,k}^{\prime l} + n a_{i-1,k}^{\prime l}, C_{\max} \right\},\$$

$$n a_{i,k}^{\prime l} = \max \left\{ 0, (1 - \alpha_{i,k-1}^{l}) C_{i,k-1}^{\prime l} + z d_{i,k}^{\prime l} + n a_{i-1,k}^{\prime l} - C_{\max} \right\},\$$

$$C_{\max} - C_{i,k}^{\prime l} = \max \left\{ 0, C_{\max} - (1 - \alpha_{i,k-1}^{l}) C_{i,k-1}^{\prime l} - z d_{i,k}^{\prime l} - n a_{i-1,k}^{\prime l} \right\}.$$

The new constraints induce an additional difficulty. The preceding analytical formulation will not be able to solve it because of the 'min-max' and the integrity constraints. The problem becomes nonlinear and difficult to solve. In such a case, we have to update the formulation of the different criteria:

(a) 
$$E(\Delta A) = \sum_{l=1}^{l=N} \sum_{k=1}^{k=n_l} \sum_{i=1}^{i=m_l-1} \left[ \frac{\mu_k^l}{2} (I_{i,k,l}^2 - I_{i,k,l}'^2) + (H_{i,k}^l - H_{i,k}'^l) \right]$$

with

and

$$H_{i,k}^{\prime l} = n a_{i,k}^{\prime l} (d_{i+1,k}^{\prime l} - d_{i,k}^{\prime l})$$

 $H_{i\,k}^{l} = na_{i\,k}^{l}(d_{i+1\,k}^{l} - d_{i\,k}^{l})$ 

(b) 
$$E(\Delta T) = \sum_{l=1}^{l=N} \sum_{k=2}^{k=n_l} \sum_{i=1}^{i=m_l} r_{i,k}^l C_{i,k-1}^{\prime l}$$

so that  $C_{i,k}^{l}$  is calculated according to the preceding formula,

(c) 
$$E(A_{\text{transit}}) = A_{\text{transit}}$$
(without regulation)  
 $- A_{\text{transit}}$ (with regulation).

That is why we choose genetic algorithms to solve it.

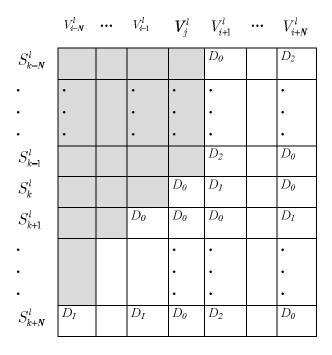
# 4.1. Genetic Algorithms

Genetic algorithms enable us to make an initial set of solutions evolve into a final set of solutions bringing a global improvement according to a criterion fixed at the beginning (Banzhaf *et al.*, 1998; Burke and Smith, 2000). These algorithms function with the same usual genetic mechanisms (crossover, mutation, selection). In this section, we present the different elements of our genetic algorithm and we illustrate them with some examples.

#### 4.2. Coding for the Constrained Problem

The selection of a representational scheme of the solution is a basic and essential prerequisite step for a successful application of genetic algorithms. Aloulou (1999) developed a coding which is presented in Table 3. When a perturbation is detected for a vehicle  $V_{i_0}^{l_0}$  at  $S_{k_0}^{l_0}$ , we should determine a set of variables corresponding to  $d_{i,k}^l > d_{i_0,k_0}^{l_0}$ . In Table 3, the grey cells correspond to the variables such that  $d_{i,k}^l \leq d_{i_0,k_0}^{l_0}$  and the white cells correspond to the variables such that  $d_{i,k}^l \leq d_{i_0,k_0}^{l_0}$ .

Table 3. Aloulou's encoding.



Each cell  $(S_k^l, V_i^l)$  contains the decision to be taken when the vehicle  $V_i^l$  reaches the station  $S_k^l$  or when it is on the way toward the station. For example, a  $D_1$ decision can consist in delaying the vehicle by a unit of time when it arrives at  $S_k^l$ . Another decision  $D_2$  encourages the driver to accelerate until  $S_k^l$  is reached. The cell which contains  $D_0$  implies that nothing will be done. The decisions which can be made are:

- $D_0$ : do nothing,
- $D_1$ : stop a vehicle for some time at the station,
- $D_2$ : accelerate, i.e., pass from the initial speed to a higher speed, if possible.

This type of coding has the inconvenience of a reduced exploration of the search space in terms of exchange possibilities. We present a new coding which enhances the exploration of the search space. The solution is a multi-dimensional vector  $z = (z_1, z_2, \ldots, z_q, \ldots, z_r)^T$  with  $r = \sum_{l=1}^{l=N} n_l m_l$ . The advantage of such a coding is the capability of exploring more the search space and enhancing the genetic exchange possibilities by applying some fine crossover operators. Figure 3(a) describes the important elements of this coding. As an example, Fig. 3(b) describes the encoding for the example treated in Section 3.1.

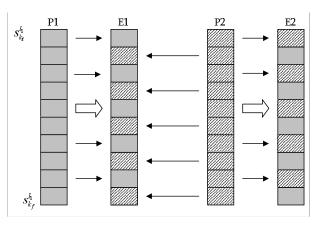
$d'_{1,1}^1$	10h:00
	10h:05
$d'{}^{1}_{2,1}$	
	11h:00
	9h:54
	9h:59
	10h:54
	9h:50
$d'{}^N_{m_N-1,n_N}$	9h:55
$d'^{N}_{m_{\boldsymbol{N}},n_{\boldsymbol{N}}}$	10h:50
(a)	(b)

Fig. 3. (a) Chromosome encoding; (b) Example of chromosome encoding.

# 4.3. Crossover Operator

Crossover is a basic operator of GAs, and the performance of GAs depends on it considerably. Crossover is the process of creating two children by the combination of two parents. The crossover allows us to explore the search space. It will be carried out depending on the crossover probability  $p_{\rm cross}$  (Goldberg, 1989; Dasgupta and Michalewicz, 1997).

The procedure consists in choosing randomly two feasible parents (individuals) P1 and P2. Then, we choose from the two individuals a common portion  $[k_i, k_f]$  between the stations  $S_{k_i}^{l_1}$  and  $S_{k_f}^{l_1}$ . This portion must not contain a connecting zone (in order to avoid perturbations of the transit operation).





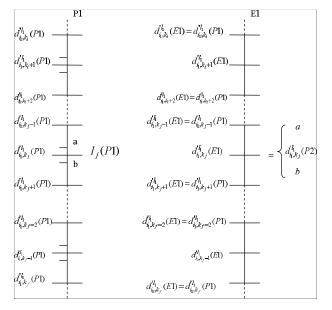
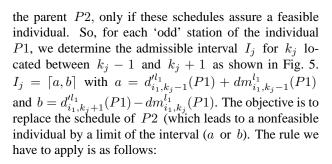


Fig. 5. Transmission of genes from the parent P1 to the child E1.

The child E1 keeps the same schedules as the parent P1 for the 'even' stations  $s_{k_i}^{l_1}$ ,  $s_{k_i+2}^{l_1}$ ,  $s_{k_i+4}^{l_1}$ ,  $\ldots$ ,  $s_{k_f}^{l_1}$ (Fig. 4). For the 'odd' stations, it keeps the schedules as



- If  $d_{i_1,k_j}^{\prime l_1}(P2) \in I_j$  then  $d_{i_1,k_j}^{\prime l_1}(E1) = d_{i_1,k_j}^{\prime l_1}(P2)$ ,
- If  $d_{i_1,k_j}^{\prime l_1}(P2) \notin I_j$  then

$$\begin{array}{ll} - \mbox{ If } & d_{i_1,k_j}'^{l_1}(P2) < a \mbox{ then } & d_{i_1,k_j}'^{l_1}(E1) = a, \\ \\ - \mbox{ If } & d_{i_1,k_j}'^{l_1}(P2) > b \mbox{ then } & d_{i_1,k_j}'^{l_1}(E2) = b. \end{array}$$

In this way, we are sure that the obtained child E1 contains feasible schedules. For the construction of the child E2, we proceed in the same way with replacing P1 by P2.

**Example 1.** Consider a portion which contains 3 stations. We suppose that  $\forall i, k, l \ dm_{i,k}^{l} = 3$  (Fig. 6). The admissible intervals for the two individuals are:

$$I_j(P1) = [10h:00 + 00h:03, 10h:11 - 00h:03]$$
  
= [10h:03, 10h:08],  
$$I_j(P2) = [10h:01 + 00h:03, 10h:10 - 00h:03]$$
  
= [10h:04, 10h:07],

$$\begin{aligned} d_{i_1,k_j}'^{l_1}(P2) &= 10\text{h:}05 \in I_j(P1) \Rightarrow d_{i_1,k_j}'^{l_1}(E1) \\ &= 10\text{h:}05, \end{aligned}$$

$$d_{i_1,k_j}^{\prime l_1}(P1) = 10h:06 \in I_j(P2) \Rightarrow d_{i_1,k_j}^{\prime l_1}(E2)$$
  
= 10h:06.

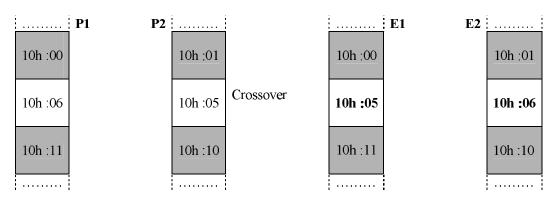


Fig. 6. Crossover: Example 1.

403

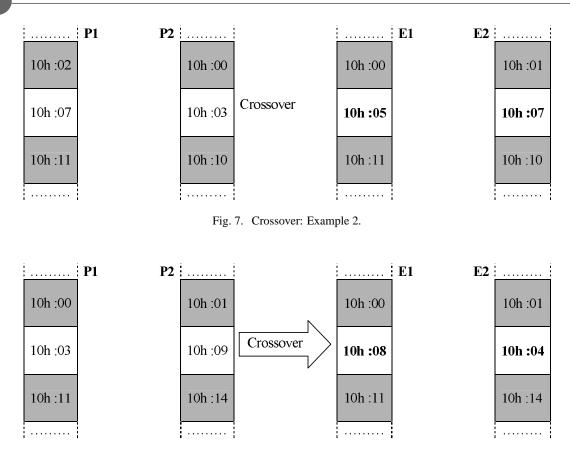


Fig. 8. Crossover: Example 3.

**Example 2.** Here also we have a portion which contains 3 stations. We suppose that  $\forall i, k, l \quad dm_{i,k}^{l} = 3$  (Fig. 7). It follows that

404

amcs

$$\begin{split} I_j(P1) &= [10h:02 + 00h:03, 10h:11 - 00h:03] \\ &= [10h:05, 10h:08], \\ I_j(P2) &= [10h:00 + 00h:03, 10h:10 - 00h:03] \\ &= [10h:03, 10h:07], \end{split}$$

$$\begin{split} d_{i_1,k_j}^{\prime l_1}(P2) &= 10\text{h:}03 \notin I_j(P1) \Rightarrow d_{i_1,k_j}^{\prime l_1}(E1) \\ &= 10\text{h:}05, \\ d_{i_1,k_j}^{\prime l_1}(P1) &= 10\text{h:}07 \in I_j(P2) \Rightarrow d_{i_1,k_j}^{\prime l_1}(E2) \\ &= 10\text{h:}07. \qquad \blacklozenge$$

**Example 3.** Here also we have a portion which contains 3 stations. We suppose that  $\forall i, k, l$ 

$$dm_{i,k}^{l} = 3 \text{ (Fig. 8). It follows that}$$
$$I_{j}(P1) = [10h:00 + 00h:03, 10h:11 - 00h:03]$$
$$= [10h:03, 10h:08],$$
$$I_{j}(P2) = [10h:01 + 00h:03, 10h:14 - 00h:03]$$
$$= [10h:04, 10h:11],$$

$$\begin{aligned} d_{i_1,k_j}^{\prime l_1}(P2) &= 10\text{h:}09 \notin I_j(P1) \Rightarrow d_{i_1,k_j}^{\prime l_1}(E1) \\ &= 10\text{h:}08, \\ d_{i_1,k_j}^{\prime l_1}(P1) &= 10\text{h:}03 \notin I_j(P2) \Rightarrow d_{i_1,k_j}^{\prime l_1}(E2) \\ &= 10\text{h:}04. \end{aligned}$$

# 4.4. Mutation

The mutation operator represents a random exchange on a gene. It will be carried out depending on the mutation probability  $p_{\text{mut}}$ . An illustration of the proposed method is given in Fig. 9. We choose a station  $S_{i_1,k_1}^{l_1}$  of

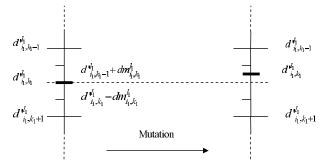


Fig. 9. Proposed mutation.

a line  $l_1$  and a vehicle  $V_{i_1}^{l_1}$  such that the previous and the next station are not concerned by any transit (so as not to perturb the transit operation). Here  $d_{i_1,k_1}^{\prime l_1}$ ,  $d_{i_1,k_1-1}^{\prime l_1}$  and  $d_{i_1,k_1+1}^{\prime l_1}$  are the passage times of the vehicle  $V_{i_1}^{l_1}$  at the stations  $S_{i_1,k_1}^{l_1}$ ,  $S_{i_1,k_1-1}^{l_1}$  and  $S_{i_1,k_1+1}^{\prime l_1}$ . The procedure consists in changing the value of  $d_{i_1,k_1}^{\prime l_1}$  by a random value in the feasible interval  $I_1(P1) = [d_{i_1,k_1-1}^{\prime l_1} + dm_{i_1,k_1-1}^{l_1}, d_{i_1,k_1+1}^{\prime l_1} - dm_{i_1,k_1}^{l_1}]$ .

**Example 4.** Here also we have a portion which contains 3 stations. We suppose that  $\forall i, k, l \quad dm_{i,k}^{l} = 3$  (Fig. 10). It follows that

$$\begin{split} I_1(I) &= [10h:00 + 00h:03, 10h:10 - 00h:03] \\ &= [10h:03, 10h:07] \\ &\quad 10h:07 \in [10h:03, 10h:07]. \end{split}$$

 $d_{i_1 k_1}^{\prime l_1}(I) = 10$ h:07.

So, we can take

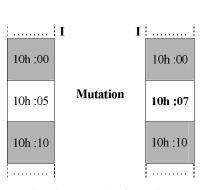


Fig. 10. Example of mutation.

# 4.5. Initial Population

The initial population is generated by using a constructive heuristic which allows us to build a starting solution. Such a solution will be randomly mutated to obtain a set of individuals (Fig. 11). The different steps of such a method must satisfy different temporal constraints of the studied problem. In addition to that, the different genetic operators are conceived such that the different temporal constraints will be integrated in the generated offspring. The algorithm parameters are fixed in a classical way. In fact, the mutation probability is equal to  $P_{\rm mut} = 0.05$  and the crossover probability is equal to  $P_{\rm cross} = 0.95$ .

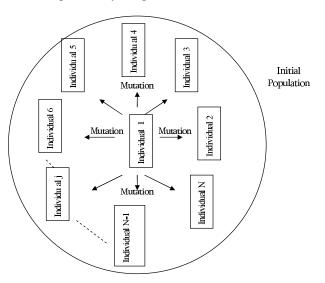


Fig. 11. Creating initial population.

#### 4.5.1. Starting solution

Taking account of the temporal constraints, the starting solution must ensure the maximum of transit operations in nodes. For that, the first step for the construction of the solution would be to allow the delayed vehicle  $v_{i_0}^{l_1}$  of the line  $l_1$  to correspond at each time to the same vehicle  $v_{\sigma(i_0)}^{l_2}$  of the line with which it is envisaged to make the correspondence. It is thus a question of delaying the vehicle  $v_{i_0}^{l_2}$  in Table 4, we illustrate the starting solution for the example of Section 3, with a delay equal to 3 minutes.

# 4.6. Estimation of the Maximum Value for Each Criterion

In multiobjective optimization, we are often to estimate limits for each criterion studied. The aim is to be able to compare the solution given by the approach with the value of these limits and thus to conclude on the effectiveness of the developed approach (Fonseca, 1998). Here, we also propose to estimate such values for the three criteria (the gain in the total waiting time at the stations, the gain in the waiting time in transit nodes and the increase in the expected total travel time). The determination of these

405

406

	$V_1^1$	$V_2^1$		$V_3^1$
$S_1^1$	10h:00	10h:20	10h:20	10h:40
$N=S_2^1$	10h:05	10h:25	10h:28	10h:45
$S_3^1$	10h:10	10h:30	10h:33	10h:50
$S_4^1$	10h:15	10h:35	10h:38	10h:55
$S_5^1$	10h:20	10h:40	10h:33	11h:00

Table 4. Illustration of the starting solution.

	$V_1^2$	$V_2^2$	$V_3^2$	
$S_1^2$	09h:56	10h:16	10h:36	
$S_2^2$	10h:01	10h:21	10h:41	
$N = S_{3}^{2}$	10h:06	10h:29	10h:46	
$S_4^2$	10h:11	10h:34	10h:51	
$S_5^2$	10h:16	10h:39	10h:56	
	$V_{1}^{3}$	$V_2^3$	$V_{3}^{3}$	
$S_{1}^{3}$	09h:52	10h:12	10h:32	
$S_{2}^{3}$	09h:57	10h:17	10h:37	
$S_3^3$	10h:02	10h:22	10h:42	
$N = S_4^3$	10h:07	10h:30	10h:47	
$S_5^3$	10h:12	10h:35	10h:52	

limits enables us to define thereafter a method of evaluation based on the principle of evolutionary algorithms.

In Section 3, we proved that the solution of the problem considered with unlimited vehicle capacity (denoted by  $z_f^* = (z_f^{1*}, z_f^{2*}, \ldots, z_f^{q*}, \ldots, z_f^{r*})^T$ ) can be well estimated using well-adapted solvers (according to a fixed precision). This solution is calculated by optimizing the aggregation of the three criteria under the function  $f(z) = \alpha f_1(z) + \beta f_2(z) - \gamma f_3(z)$  with  $f_1(z) = E(\Delta A)(z), f_2(z) = E(\Delta A_{\text{transit}})(z)$  and we write  $f_3(z) = E(\Delta T)(z)$ .

By considering the hypothesis that all the passengers waiting at stations can all board the vehicle, i.e., the hypothesis that the capacity of the vehicles is unlimited (without integrity constraint), the problem will be reducible to the initial one as explained above. To estimate the maximum value for the criterion  $E(\Delta A)$ , it is enough to solve the same problem while assuming that  $\alpha = 1$ ,  $\beta = 0$  and  $\gamma = 0$ . Thus, we obtain the solution  $z_{f_1}^* = (z_{f_1}^{1*}, z_{f_1}^{2*}, \dots, z_{f_1}^{q*})^T$  and  $f_1(z_{f_1}^*) = f_1^*$ .

In the same way, a maximum value estimated for the criterion  $E(\Delta A_{\text{transit}})$  is obtained by solving the problem with taking  $\alpha = 0$ ,  $\beta = 1$  and  $\gamma = 0$ . The solution is  $z_{f_2}^* = (z_{f_2}^{1*}, z_{f_2}^{2*}, \dots, z_{f_2}^{q*}, \dots, z_{f_2}^{r*})^T$  and we set  $f_2(z_{f_2}^*) = f_2^*$ .

For the criterion  $E(\Delta T)$ , an estimated minimum value is obtained by solving the problem with taking  $\alpha = 0$ ,  $\beta = 0$  and  $\gamma = 1$ . The solution is  $z_{f_3}^* = (z_{f_3}^{1*}, z_{f_3}^{2*}, \dots, z_{f_3}^{q*}, \dots, z_{f_3}^{r*})^T$  and we set  $f_3(z_{f_3}^*) = f_3^*$ .

The objective of the estimation of the maximum criterion value is to automatically find a direction of search when running the algorithm as will be explained in the next section.

#### 4.7. Fuzzy Evolutionary Optimization

To solve multiobjective optimization problems, it is interesting to find solutions in a correct computational time. Kacem *et al.* (2003) propose the application of fuzzy logic to compute different weights for each objective function and measure the quality of each solution. In this section, we use this work to overcome the problem of the direction determination.

In order to make the evaluation more efficient, we must avoid the demand that some objective function be always dominated by others. So we use a fuzzy logic application based on the following steps as is done in (Kacem et al., 2003): The fuzzy evaluation is started by the estimation of a maximum value for the two objectives "waiting time at stops and transit time in nodes" and the estimation of a minimum value for the objective "total travel time". Each feasible solution z will be characterized by its values for the three objectives  $(f_1(z), f_2(z) \text{ and } f_3(z))$ . For each criterion *i*, we compute  $f_i^H$ : the best value given by a heuristic H. The fuzzification of each  $f_i(z)$  is made by comparing it with  $f_i^*$  and  $f_i^H$ . In (Kacem *et al.*, 2003), the authors considered two fuzzy subsets NEAR and FAR for each criterion. Indeed, a solution belongs to NEAR(i) if its value according to criterion *i* is close to  $f_i^*$  and belongs to FAR(i) otherwise. Afterwards, one defines  $\overline{f}_i^k$  as the mean of the *i*-th objective function value of the solutions at the k-th iteration of the genetic algorithm. The membership function value is computed using the same fizzification process (i.e., we compare  $\overline{f}_i^{\kappa}$ with  $f_i^*$  and  $f_i^H$ , and we assign a membership value to the subset NEAR(i)). Thus, the different weights  $w_i^{k+1}$ are calculated dynamically according to the distance between the estimated limits and the average of the individuals of each generation (i.e., if  $\overline{f}_i^k$  is close to  $f_i^*$  then, at the next iteration, the weight  $w_i^{k+1}$  must decrease, and increase otherwise). For more details, the reader is referred to (Kacem et al., 2003).

The aim is to assist regulators of traffic in their decisions when they cannot clearly give preference to some criteria. We can propose, as was studied in (Kacem *et*  *al.*, 2003), to find a set of Pareto-optimal solutions without giving any priority to a criterion. In this way, the algorithm finds automatically the search directions and the vector of weights will be dynamically computed when we pass from generation  $G_k$  to the next one  $G_{k+1}$  according to the distance between the estimated maximum value and the mean of the individuals of the generation (Fig. 12).

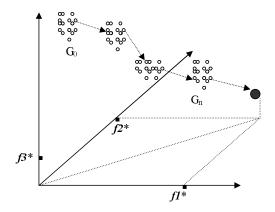


Fig. 12. Fuzzy dynamic control of search directions.

# **5.** Computational Results

As an illustration, we consider the example of the network treated in Section 3.1. After the perturbation, the perturbed time table is shown in Table 5. The perturbation was detected at 10h:23 and caused a delay of 3 minutes in the arrival of the vehicle  $V_2^1$  at the station  $S_2^1$ . In this work, decisions which will be applied to vehicles are both delay and advance decisions with the respect of constraints explained in Section 2.3.

The application of one of the solutions given by our evolutionary algorithm is illustrated by the curves of Fig. 13. The bold line represents the disturbed vehicles. The dashed lines are the theoretical schedules, whereas the thin ones represent new schedules resulting from the evolutionary rescheduling algorithm. The regulated timetable is then illustrated in Table 6.

We note that this regulation acts on all vehicles by delaying or advancing in order to optimize the criteria given above and so as to assure that arrival times of vehicles are more regular. Finally, the application of such a regulation scenario supports regulators of traffic in their decisions by giving them a list of feasible solutions which can be applied in order to maximize the level of service.

# 6. Conclusion

In this paper, we deal with an important transportation problem in two possible versions. In the first case, we

	$V_1^1$	$V_2^1$	$V_3^1$	
$S_1^1$	10h:00	10h:20	10h:40	
$N = S_2^1$	10h:05	10h:28	10h:45	
$S_3^1$	10h:10	10h:33	10h:50	
$S_4^1$	10h:15	10h:38	10h:55	
$S_5^1$	10h:20	10h:33	11h:00	
	$V_1^2$	$V_2^2$	$V_3^2$	
$S_1^2$	09h:56	10h:16	10h:36	
$S_2^2$	10h:01	10h:21	10h:41 10h:46	
$N = S_{3}^{2}$	10h:06	10h:26		
$S_4^2$	10h:11	10h:31	10h:51	
$S_{5}^{2}$	10h:16	10h:36	10h:56	
	$V_1^3$	$V_2^3$	$V_{3}^{3}$	
$S_{1}^{3}$	09h:52	10h:12	10h:32	
$S_{2}^{3}$	09h:57	10h:17	10h:37	
$S_3^3$	10h:02	10h:22	10h:42	
$N = S_4^3$	10h:07	10h:27	10h:47	
$S_{5}^{3}$	10h:12	10h:32	10h:52	

prove that the unconstrained capacity problem formulation is a classical one and can be solved using many solvers based on analytical methods. In the second case, the integrity and capacity constraints induce an important additional difficulty. The problem becomes a nonlinear one. Therefore, we propose a genetic approach based on a new coding. Such a coding allows us to extend the exploration possibilities and to improve the solution quality thanks to some adapted operators. As perspectives of this research work, the comparison with other methods seems an interesting subject which can offer scientific benefis.

## References

- Aloulou M. (1999): Application des algorithmes génétiques à la régulation du trafic des bus. — Mémoire de DEA en Informatique Industrielle, Université des Sciences et Technologies de Lille, France.
- Banzhaf W., Nordin P., Keller R.E. and Francone F.D. (1998): Genetic Programming. An Introduction on the Automatic Evolution of Computer Programs and Its Application. — San Francisco: Morgan Kaufmann.

Table 5. Timetables after perturbation.

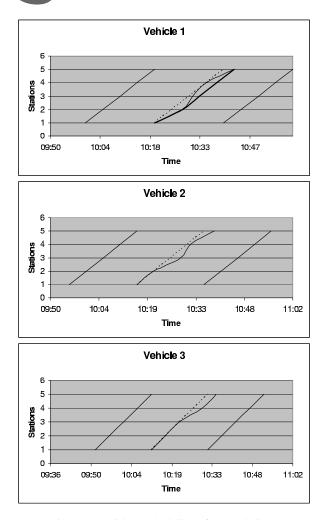


Table 6.	Imetable	Timetables after regulation.					
	$V_1^1$	$V_2^1$	$V_3^1$				
$S_1^1$	10h:00	10h:20	10h:40				
$N = S_2^1$	10h:05	10h:28	10h:45				
$S_3^1$	10h:10	10h:31	10h:50				
$S_4^1$	10h:15	10h:35	10h:55				
$S_5^1$	10h:20	10h:43	11h:00				
	$V_1^2$	$V_2^2$	$V_{3}^{2}$				
$S_{1}^{2}$	09h:56	10h:16	10h:36				
$S_{2}^{2}$	10h:01	10h:21	10h:41				
$N = S_3^2$	10h:06	10h:29	10h:46				
$S_4^2$	10h:11	10h:32	10h:51				
$S_{5}^{2}$	10h:16	10h:39	10h:56				
	$V_1^3$	$V_2^3$	$V_3^3$				
$S_{1}^{3}$	09h:52	10h:12	10h:32				
$S_{2}^{3}$	09h:57	10h:17	10h:37				
$S_{3}^{3}$	10h:02	10h:22	10h:42				
$N = S_4^3$	10h:07	10h:30	10h:47				

10h:12

10h:35

10h:52

Table 6. Timetables after regulation

Fig. 13. Vehicle rescheduling after regulation.

Table 7. Experimental results.

 $S_5^3$ 

N	N Nb_sta Nb_veh de	4-1		Crite	rion 1	Crite	rion 2	Criter	rion 3	
IN		del	dm	$f_1$	$f_1^*$	$f_2$	$f_2^*$	$f_3$	$f_3^*$	
2	6	3	3	4	29.9	30.99	7.32	8.69	383.0	381.1
2	6	3	4	3	78	79.9	12.6	13.2	736.0	732
3	8	5	3	4	360.3	362.9	110.1	111.3	710.0	708.2
3	10	4	3	4	1110.2	1113.0	81.0	82.49	1097.0	1095.2
3	10	4	5	3	1438.5	1440	221.9	223.49	2250	2248.0
4	7	4	3	4	138.1	139.33	61.23	64.5	539.0	536.5
4	8	3	3	4	346.3	347.5	34.1	35.3	780.0	771.2
4	7	4	5	4	238.65	245.83	65.3	70.7	1150	1123

- Burke E.K. and Smith A.J. (2000): *Hybrid evolutionary techniques for the maintenance scheduling problem.* — IEEE Trans. Power Syst. Vol. 15, No. 1, pp. 122–128.
- Fayech B. (2000): Application des Algorithmes Evolutionnistes aux problèmes de Régulation du Trafic des Autobus. — Rapport de DEA, Université de Lille 1, UFR IEEA, France.
- Dasgupta D. and Michalewicz Z. (1997): *Evolutionary Algorithms in Engineering Applications.* Berlin: Springer.

Fayech B., Hammadi S., Maouche S. and Borne P. (2001): Urbain bus traffic regulation by evolutionary algorithms. — Proc. IEEE/SMC'01 Conf., Tucson, USA, pp. 1316–1322.

amcs V

- Fayech B., Hammadi S., Maouche S. and Borne P. (2002a): Approche coopérative pour la régulation d'un réseau de transport urbain multimodal. — Proc. Conférence Internationale Francophone d'Automatique, CIFA'02, Nantes, France, pp. 177–182.
- Fayech B., Hammadi S., Maouche S. and Borne P. (2002b): An evolutionary rescheduling approach for an urban transport network with simultaneous disturbances. — Proc. 2nd Conf. JETA 2002, Sousse, Tunisia.
- Fonseca, C.M. and Fleming P.J. (1998): Multiobjective optimization and multiple constraint handling with evolutionary algorithms-Part I: Unified formulation. — IEEE Trans/SMC, Part A, Vol. 28, No. 1, pp. 26–37.
- Goldberg D.E. (1989): Genetic Algorithms in Search, Optimization, and Machine Learning. — Reading, MA: Addison Wesley.
- Kacem I., Hammadi S. and Borne P. (2003): Fuzzy Evolutionary Approach for Multi-objective Combinatorial Optimization: Application to Scheduling Problems. Fuzzy Sets-Based Heuristics for Optimization. — Springer.